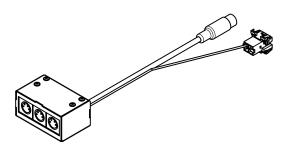


IntegraBus MMX-310 3 to 1 Microphone Switch



Datasheet Rev. 02

Table of contents:

1.	Product Overview	2
2.	Electrical Specification	2
3.	System Diagram	2
4.	Functional Description	3
5.	Mechanical Specification	3
6.	Connector Pinouts	5



1. Product Overview

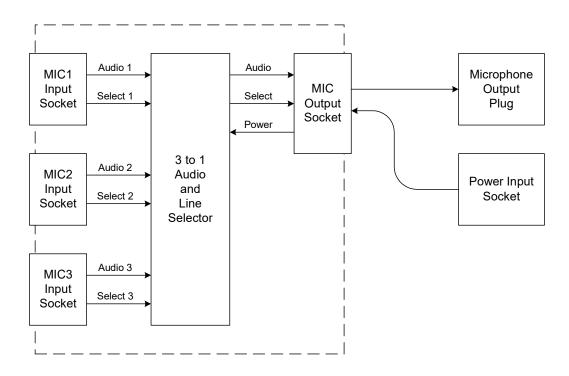
The MMX-310, 3 to 1 microphone switch device is designed for use in buses/coaches. It allows to connect three microphones to one microphone input of the vehicle multimedia system.

The active microphone can be selected by the integrated push to talk switch on microphone housing.

2. Electrical Specification

		Min.	Norm.	Max	
1.	Supply Voltage	16	24	50	٧
2.	Operating Temperature	-40		+85	°C
3.	Quiescent Current				
	- No active microphone			0	mA
	- Any microphone is active			32	

3. System Diagram





4. Functional Description

Features:

- Three coach microphones can be connected simultaneously.
- Active microphone can be selected by its Push to Talk switch.
- Audio is not mixed, only one microphone can be active in same time.
- Microphone selection logic:

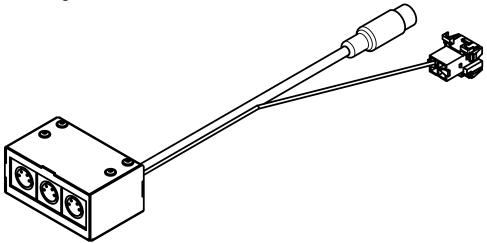
	MIC 1 switch	MIC 2 switch	MIC 3 switch	Output
Priority 2	Х	Х	On	Connected to MIC 3 input
Priority 1	Х	On	Off	Connected to MIC 2 input
default	Х	Off	Off	Connected to MIC 1 input

- Automotive environment compatible design.

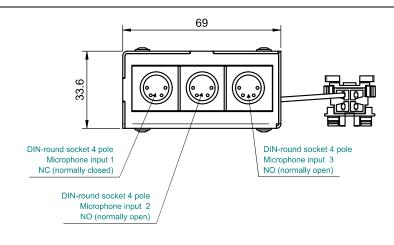
5. Mechanical Specification

- Metal housing dimensions: 69mm x 33.6m x 42.8mm

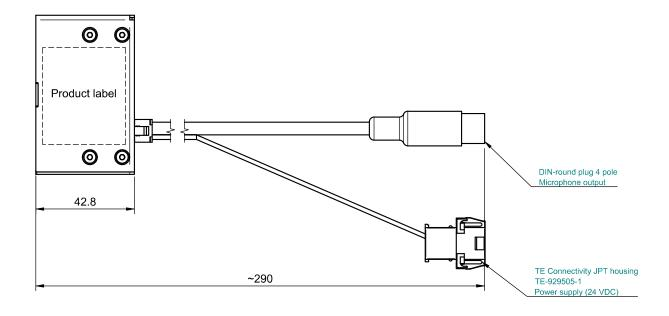
- Cable length: 250mm









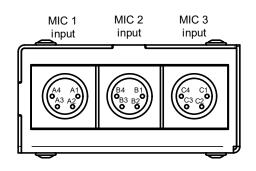




6. Connector Pinouts

Microphone inputs:

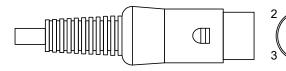
Connector: DIN 4 socket, 216° pins arrangement



A1	MIC 1 Signal
A2	MIC 1 PTT
А3	MIC 1 GND
A4	MIC 1 Signal GND
B1	MIC 2 Signal
B2	MIC 2 PTT
В3	MIC 2 GND
B4	MIC 2 Signal GND
C1	MIC 3 Signal
C2	MIC 3 PTT
C3	MIC 3 GND
C4	MIC 3 Signal GND

Microphone output:

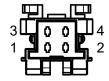
Connector: DIN 4 plug, 216° pins arrangement



1	MIC Signal
2	MIC PTT
3	MIC GND
4	MIC Signal GND

Power input:

Connector: TE JPT housing, 4pins, TE-929505-1



1	Power In (+24V)
2	-
3	-
4	-